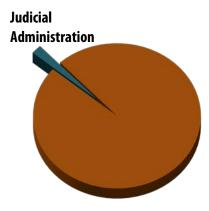
Overview

The four agencies in this program area: Circuit Court and Records, Office of the Commonwealth's Attorney, General District Court, and the Office of the Sheriff, are all dedicated to providing equal access for the fair and timely resolution of court cases. High workloads continue to challenge each of the agencies in the Judicial Administration program area. These workloads require each of the affected agencies to find ways to leverage limited resources in the face of increasing demands, largely due to the growing population.

The Circuit Court is a Virginia "court of record" and has jurisdiction over Criminal and Civil cases and has appellate, de novo review over several lower



County General Fund Disbursements

courts and tribunals. Criminal cases involve a possible sentence to the State Penitentiary and misdemeanor appeals. Civil jurisdiction provides for adoptions, divorces, and controversies where the claim exceeds \$25,000. Public services include issuance of marriage licenses, processing notary commissions, probating wills, recording business certification of trade names, financing statements, and docketing judgments. The Circuit Court collects recordation taxes and filing fees as well as fines, costs, and restitution in Criminal cases. Public access of court records is available on site or through the Court's Public Access Network (CPAN), a secure remote access system.

The Commonwealth's Attorney is a constitutional officer of the Commonwealth of Virginia. As such, he is not an officer or employee of the County from which he was elected. In this jurisdiction, the Commonwealth's Attorney is elected by voters of Fairfax City and Fairfax County. The Office of the Commonwealth's Attorney (OCA) is charged primarily with the prosecution of crime. This office prosecutes criminal and traffic matters in the Fairfax County General District Court, criminal and delinquency matters in the Juvenile and Domestic Relations District Court, and all felony cases in the Fairfax County Circuit Court. The office handles both the violation of County ordinances and the violation of state statutes. The caseload of the office is substantial and is one of the highest per prosecutor in the Commonwealth. The OCA handles such offenses as murder, rape, robbery, burglary, and illegal drug sales, from arrest to trial. It prosecutes a wide variety of misdemeanor and traffic cases, including more than 4,000 driving under-the-influence violations, thousands of assaults, and thousands of petty thefts.

The General District Court (GDC) operates under the administrative guidance of the Office of the Executive Secretary of the Supreme Court of the Commonwealth of Virginia and the Committee on District Courts. It administers justice in the matters before the Court. The Court's operations include the County Court Services Division and the State Clerk's Office. The General District Court is part of the judicial branch of the state government and its clerical office staff is almost entirely state-funded. The Court Services Division (CSD), however, is primarily County-funded. The CSD collects and provides information on incarcerated defendants to assist judges and magistrates with release decisions, provides pretrial community supervision to defendants awaiting trial, and supplies probation services to convicted misdemeanants and convicted non-violent felons (Class 5 and Class 6). The CSD also manages court-appointed counsel and interpretation services and provides pretrial adult supervision services to the Circuit Court and Juvenile and Domestic Relations District Court (JDRDC).

The Office of the Sheriff falls under two program areas – Judicial Administration and Public Safety. The main focus under Judicial Administration is the security of courtrooms and County courthouse and the service of legal process which contributes to the swift and impartial adjudication of all criminal and civil matters brought before the courts. The court caseloads in the Fairfax County judicial system have experienced steady growth for the past ten years. In FY 2019, 436,666 court cases were heard. The Sheriff's Office will continue to ensure that there is no corresponding increase in security risks and will continue to provide the highest degree of safety to the residents of Fairfax County.

Program Area Summary by Category

| Category | FY 2019 Actual | FY 2020 Adopted | FY 2020 Revised | FY 2021 Advertised | FY 2021 Adopted | | | |
|---|-------------------|--------------------|--------------------|-----------------------|--------------------|--|--|--|
| FUNDING | | | | | | | | |
| Expenditures: | | | | | | | | |
| Personnel Services | \$32,783,834 | \$34,725,451 | \$35,222,380 | \$38,237,416 | \$35,382,380 | | | |
| Operating Expenses | 8,039,995 | 7,065,848 | 8,995,817 | 7,390,348 | 7,168,348 | | | |
| Capital Equipment | 88,925 | 0 | 94,398 | 0 | 0 | | | |
| Total Expenditures | \$40,912,754 | \$41,791,299 | \$44,312,595 | \$45,627,764 | \$42,550,728 | | | |
| | | | | | | | | |
| Income | \$19,531,189 | \$19,888,944 | \$19,365,925 | \$19,498,742 | \$19,214,197 | | | |
| | | | | | | | | |
| NET COST TO THE | | | | | | | | |
| COUNTY | \$21,381,565 | \$21,902,355 | \$24,946,670 | \$26,129,022 | \$23,336,531 | | | |
| | | | | | | | | |
| AUTHORIZED POSITIONS/FULL-TIME EQUIVALENT (FTE) | | | | | | | | |
| Regular | 374 / 373.5 | 378 / 377.5 | 399 / 398.5 | 413 / 412.5 | 399 / 398.5 | | | |
| Exempt | 28 / 28 | 28 / 28 | 29 / 29 | 29 / 29 | 29 / 29 | | | |
| State | 159 / 156.1 | 159 / 156.1 | 159 / 156.1 | 220 / 217.1 | 159 / 156.1 | | | |

Program Area Summary by Agency

| Agency | FY 2019 Actual | FY 2020 Adopted | FY 2020 Revised | FY 2021 Advertised | FY 2021 Adopted |
|---------------------------|-------------------|--------------------|--------------------|-----------------------|--------------------|
| Circuit Court and Records | \$11,681,719 | \$12,432,661 | \$12,562,048 | \$13,037,122 | \$12,482,661 |
| Office of the | | | | | |
| Commonwealth's Attorney | 3,939,548 | 4,340,028 | 5,062,860 | 6,126,493 | 5,049,457 |
| General District Court | 3,903,874 | 4,385,501 | 4,732,947 | 5,185,743 | 4,385,501 |
| Office of the Sheriff | 21,387,613 | 20,633,109 | 21,954,740 | 21,278,406 | 20,633,109 |
| Total Expenditures | \$40.912.754 | \$41,791,299 | \$44.312.595 | \$45,627,764 | \$42,550,728 |

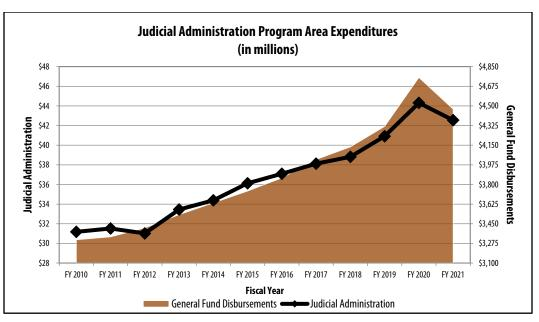
Budget Trends

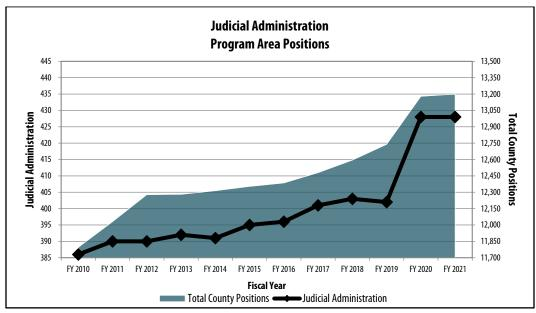
The <u>FY 2021 Adopted Budget Plan</u> funding level of \$42,550,728 for the Judicial Administration program area comprises 2.6 percent of the total General Fund Direct Expenditures of \$1,628,630,153. In FY 2021, Judicial Administration program area expenditures increased by \$759,429, or 1.8 percent, over the <u>FY 2020 Adopted Budget Plan</u> total of \$41,791,299. This increase is primarily attributable to the implementation of the Body-Worn Camera Program in FY 2020 and the required ongoing baseline funding in FY 2021.

The Judicial Administration program area includes 428 positions (not including state positions), which represents no change from the *FY 2020 Revised Budget Plan* level.

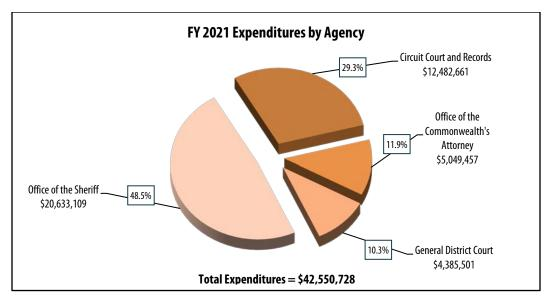
The following charts illustrate funding and position trends for the agencies in this program area compared to countywide expenditure and position trends.

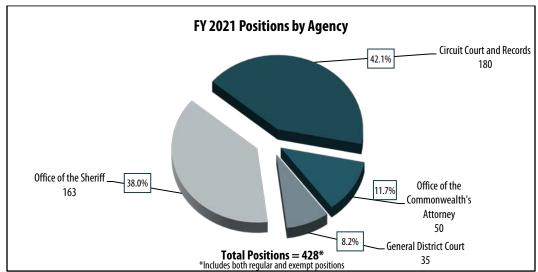
Trends in Expenditures and Positions





Expenditures and Positions by Agency





Benchmarking

Since the FY 2005 Budget, benchmarking data has been included in the annual budget as a means of demonstrating accountability to the public for results achieved. Data is included in each of the Program Area Summaries in Volume 1 (General Fund) and now in Volume 2 (Other Funds) as available. As part of the Countywide Strategic Plan, performance measurement and benchmarking programs will be updated to align data gathering, utilization and presentation across the organization with the Strategic Plan metrics.

Data collected by the Auditor of Public Accounts (APA) for the Commonwealth of Virginia are included here as well. Again, due to the time necessary for data collection and cleaning, FY 2018 represents the most recent year for which data is available. An advantage to including these benchmarks is the comparability. In Virginia, local governments follow stringent guidelines regarding the classification of program area expenses. Cost data is provided annually to the APA for review and compilation in an annual report. Since this data is not prepared by any one jurisdiction, its objectivity is less questionable than if collected by one of the participants. In addition, a standard

methodology is consistently followed, allowing comparison over time. For each of the program areas, these comparisons of cost per capita are the first benchmarks shown in these sections.

Data from the State Supreme Court's annual "State of the Judiciary" report is also included. The most recent report available is for Calendar Year 2018. The link for the 2018 "State of the Judiciary" report is located within the Appendix Trial Court Caseload Statistics:

http://www.courts.state.va.us/courtadmin/aoc/judpln/csi/sjr/2018/state_of_the_judiciary_report.pdf

The metrics published in the 2018 State of the Judiciary Report of the Commonwealth of Virginia focus on filings and dispositions. In the most general sense, a filing is the initiation of a legal action with the court through a carefully prescribed legal procedure. The procedure used to count filings for the State of the Judiciary Report follows a set of rules consistent with national standards for statistical reporting. These rules differ according to case type, ranging from civil cases to criminal cases to juvenile cases. In a general sense, a disposition may be described as a final settlement or determination in a case. A disposition may occur either before or after a civil or criminal case has been scheduled for trial. A final judgment, a dismissal of a case, and the sentencing of a criminal defendant are all examples of dispositions.

